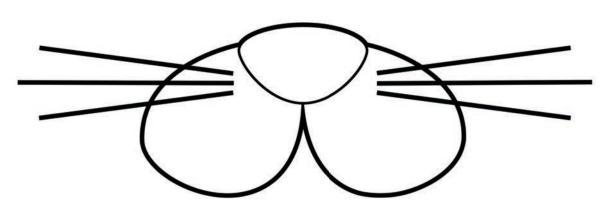


for Preschoolers



# EASTER SCAVENGER HUNT

Directions: Fill in the circle for each thing you find.

basket

sun)

🔵 jellybean

buds on a tree

nat (

Chocolate

flowers


dyed egg

Obunny

O candy


**O** book

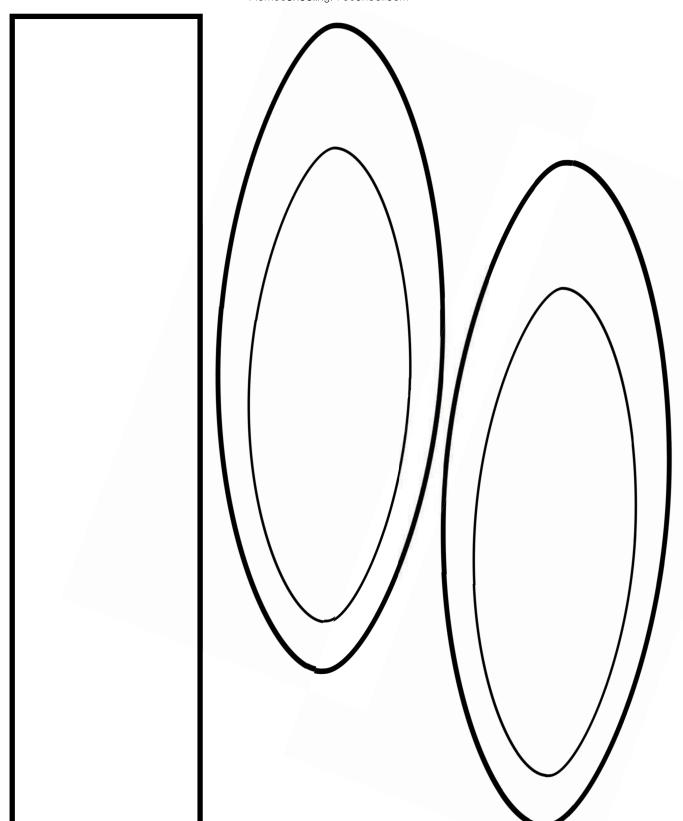
grass



## EASTER MAZE


Directions: Solve the maze to put the egg in the basket!






# COUNT THE EGGS

Directions: Count the eggs in each box and circle the correct number.



### EASTER PUZZLE


Directions: Cut the pieces apart and then solve the puzzle.




## EASTER PATTERNS

Directions: Cut out the pictures at the bottom and glue them in the dashed squares to complete the pattern in each row.

























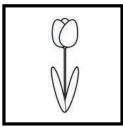
















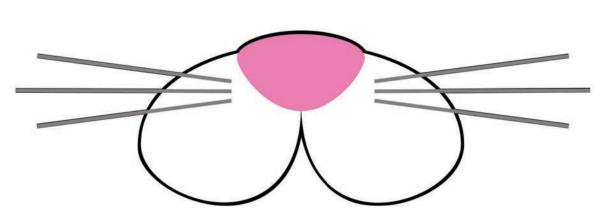








for Preschoolers



# EASTER SCAVENGER HUNT

Directions: Fill in the circle for each thing you find.

basket

sun

jellybean

buds on a tree

hat


Chocolate


- flowers
- dyed egg
- bunny
- candy
- book
- grass



## EASTER MAZE


Directions: Solve the maze to put the egg in the basket!






# COUNT THE EGGS

Directions: Count the eggs in each box and circle the correct number.



### EASTER PUZZLE

Directions: Cut the pieces apart and then solve the puzzle.



## EASTER PATTERNS

Directions: Cut out the pictures at the bottom and glue them in the dashed squares to complete the pattern in each row.




































 ${\it Homeschool} ing {\it Preschool.com}$ 







